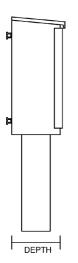
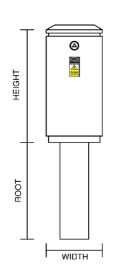
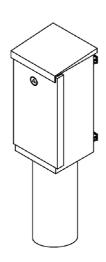
Root Box

Simple, effective and excellent value

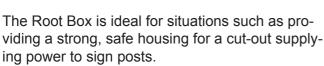








- Designed to IP54
- Manufactured from 3mm HR4 mild steel plate and hot dipped galvanized to BS EN ISO1461
- Fitted with 12mm external grade treated plywood Backboard
- · Supplied with Tri-Head locking
- Detachable door with weatherproof seal
- Supplied with an M8 brass earth bolt with nuts & washers on both body and door



As its name suggests, it is rooted beside a sign post and secured to the post with 2 *Tespa Bands, the cables can then be fed up through the root tube to the enclosure.



EXTERNAL DIMENSIONS	RB1
WIDTH	160
DEPTH	150
HEIGHT	340
ROOT	300 x 76ø
DOOR APERTURE WIDTH	120
DOOR APERTURE HEIGHT	280
BACKBOARD WIDTH X HEIGHT	150 x 300



Tel: 0333 666 2122 (low rate)
Tel: 01458 274017 • Fax: 01458 274145
email: info@fisherandcompany.co.uk
www.fisherandcompany.co.uk
www.feederpillars.com

1 - 4 Cary Court Somerton Business Park Somerton • Somerset TA11 6SB • England

^{*}Tespa Bands not included but available as an extra